# MATH ACTIVITY

#### STAMPING SHAPES WITH PLAYDOUGH


By Eunice & Tamara


### ☐ What you need:


- Playdough
- Roller
- Shape stamps or Objects with different shapes



# ☐ Steps:







- 1. Choose a shape stamp and press it into the playdough.
- 2&3. Repeat this with lots of different shape stamps.



# HOW TO DO THE STAMPING SHAPES ACTIVITY FOR MATH LEARNING

- Try saying the names of the shapes with your child. Ex. "This is a circle."
- Make patterns with the shape stamps, asking questions like "Triangle, square, triangle, square, triangle...what's next?"



