


Paint Sensory Board

☐ What you need:

- Plastic Wrap
- Cardboard
- Paints
- White paper



☐ Steps:








1, 2. Squeeze dots of paint onto the cardboard, making sure to spread them out.

3. Place plastic wrap over top of the cardboard.

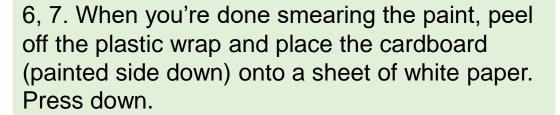








4, 5. Using your fingers, press and push over top of the plastic wrap to smear the paint across the cardboard. Make as many swirls and shapes as you like.













8, 9, 10. Peel off the cardboard and if you want, use your fingers to spread out any of the colours. Let dry.